12 Inch 2-Way Full Range Loudspeaker System

Professional Series

Key Features:

- ▶ 12" high efficiency woofer design
- ▶ 1.5" annular polymer diaphragm compression driver
- ► Enclosure constructed of 15 mm birch plywood with rugged durable finish
- ➤ 70° x 100° coverage pattern for even and smooth response on and off axis
- ► Attractive cloth backed robust steel grille design
- Precision engineered crossover for optimal driver integration
- Rotatable JBL ENTERTAINMENT logo for both horizontal and vertical applications
- ► Two enclosure color option: Black (KP4012) or White (KP4012-WH)

Applications:

- ► Karaoke sound reinforcement
- ► Club live sound reinforcement
- ► High-performance satellite speaker for use with subwoofers

The KP4012 is a compact and premium high-output full-range loudspeaker.

The KP4012 uses a 305 mm (12 in) humidity protection woofer with optimal demodulating/cooling aluminium ring inside, which is high power, low distortion and low power compression, and a 2408H-2 37.5 mm (1.5 in) annular polymer diaphragm, neodymium compression driver for 350 watts power capacity. 70° x 100° coverage pattern provides smooth, even coverage whether used in the vertical or horizontal orientation. The high-order passive network minimizes band overlap.

The enclosure is constructed of 15 mm multi-ply high quality birch plywood and finished in a durable black paint coating. The trapezoid enclosure is fitted with dual Neutrik NL4MP connectors for loop thru connection, thirteen M10 threaded suspension points and six M10 screws for Karaoke bracket mounting. It utilizes a 1.5 mm protective screen backed steel grille to provide driver protection with a very professional appearance.



Specifications:

System:	
System Type:	12", 2-way, bass-reflex
Frequency Range (-10 dB) ¹ :	47 Hz - 20 KHz
Frequency Response (±3 dB) ¹ :	80 Hz - 20 KHz
System Sensitivity (1w @ 1m)1:	97.5 dB
Nominal Impedance:	8 ohms
Maximum SPL:	125 dB (131 dB peak)
Power Rating ² : (Continuous/Program/Peak)	350 W/700 W/1400 W
Coverage Pattern:	70° x 100° (H x V)
Physical:	
Dimensions (H x W x D):	600 mm x 360 mm x 382 mm
	23.6 in x 14.2 in x 15.0 in
Net Weight:	18.5 Kg (40.7 lbs)
LF Driver:	1 x 12 inch woofer, 2.5 inch voice coil, ferrite
	magnet
HF Driver:	1 x 2408H-2 compression driver, 1.5 inch voice
	coil, NEO magnet
Input Connectors:	2 x Neutrik® Speakon® NL4MP
Enclosure Construction:	Trapezoid, 15 mm, plywood
Enclosure Color:	Black(KP4012)/White(KP4012-WH)

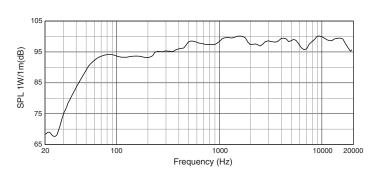
¹ Full space (4π) conditions

JBL continually engages in research related to product improvement. Some materials, production methods and design refinements are introduced into existing products without notice as a routine expression of that philosophy. For this reason, any current JBL product may differ in some respect from its published description, but will always equal or exceed the original design specifications unless otherwise stated.

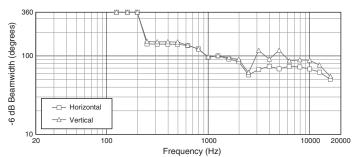
² IEC standard, pink noise with 6 dB crest factor for 2 hours

► KP4012/KP4012-WH 12 Inch 2-Way Full Range Loudspeaker System

Frequency Response:

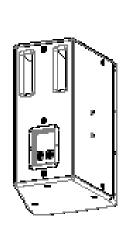


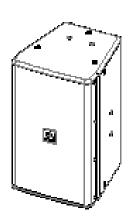
Beamwidth:

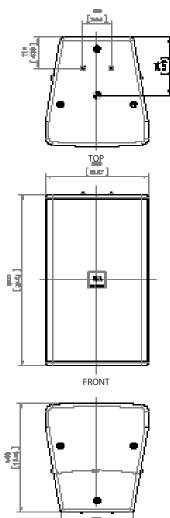


Dimensions:

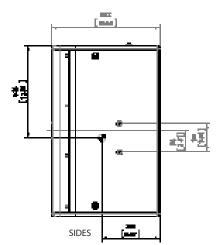
Dimensions in mm (inch)

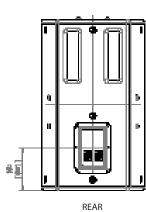






воттом







by HARMAN

JBL Professional 8500 Balboa Boulevard, P.O. Box 2200 Northridge, California 91329 U.S.A.

© Copyright 2014 JBL Professional www.jblpro.com

SSKP4012 SSKP4012-WH SZ 04/15